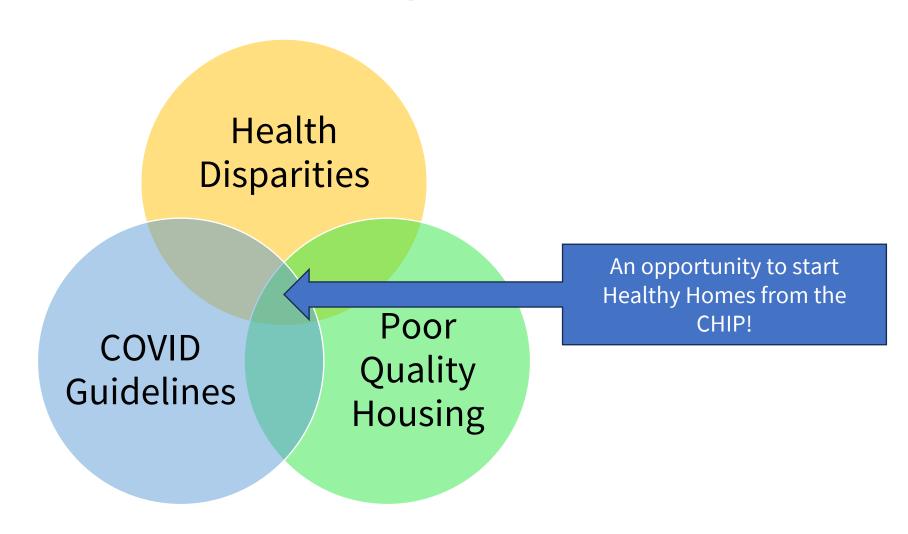
Healthy Homes, Assessments, and Environmental Opportunities


Natalie Talis, MPH Alexandria Health Department

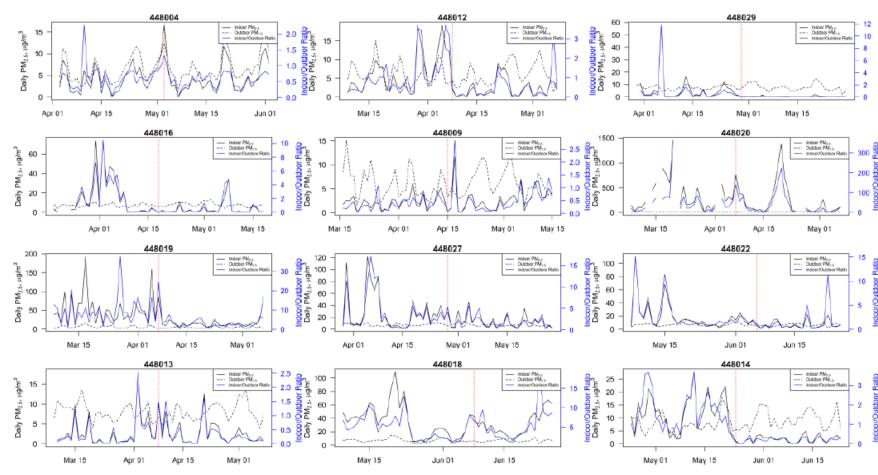


Why is AHD in the Healthy Homes World?



Starting with a Pilot and an Assessment





Healthy Homes Action Plan Priorities

2023 Focus Area At-a-Glance:

- Convene a formal Healthy Homes Network of partner organizations to coordinate service delivery and implement strategies with measurable goals.
- Work with impacted residents, property managers, and other stakeholders to identify pain points and opportunities within the current healthy homes ecosystem.
- Implement then evaluate solutions that have been co-designed with residents and partners, then build a detailed flow and system map of resources for internal and external use.
- 4. Institutionalize and/or expand healthy home programs and data sources to best serve residents.



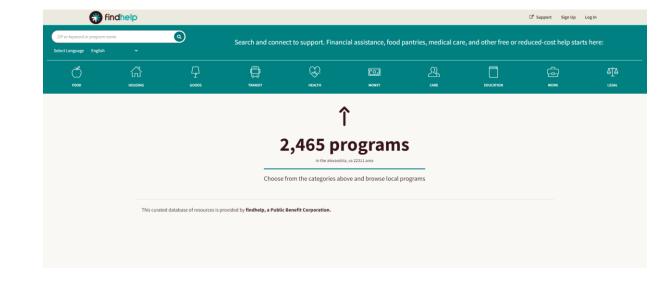
Goal 1: Network and Database

Network launch in June 2023 with 25+

organizations

 Selected findhelp.org to host all relevant resources:

- Ease (FindHelp already exists)
- Language Accessibility
- Mobile Accessibility
- Can include other resources like weatherization
- No Gatekeeping (for residents or orgs)





Goal 2: Meaningful Engagement

Property manager conversation to:

- Understand their biggest challenges
- Develop relationships for future solution creation

Resident survey to:

- Identify which home conditions are most important to residents
- Understand common healthy housing challenges



Conversation with Property Managers

Virtual meeting with 12 individuals

Goal: Understand their barriers and views

"Wishlist" items	Challenges
More preventative measures such as maintenance inspections	Addressing smoking and pet violations
Increased staff capacity	Relationships with tenants
Support for tenant mental, social, and emotional health	Lack of dependability and trust with contractors hired to complete repairs
Increased tenant knowledge on housekeeping best practices	Landlord-tenant language barriers



Who filled out the survey?

November 28 – January 12

905 total responses

55% of responses from online survey 45% of responses from paper surveys

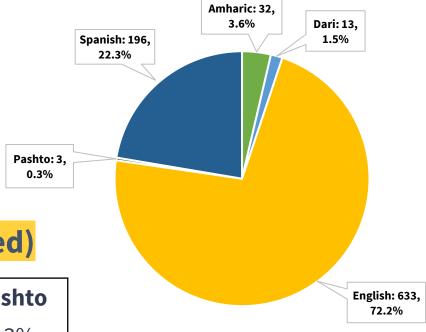


2023 Healthy Homes Survey

English	Spanish	Amharic	Dari	Pashto
72.2%	22.3%	3.6%	1.5%	0.3%

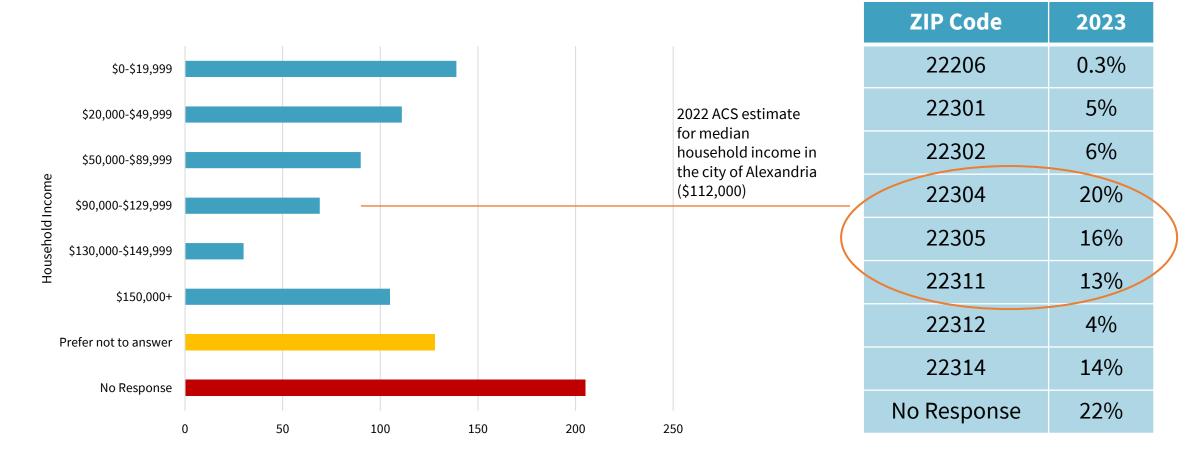
2018 Community Health Survey

English	Spanish	Amharic	Farsi	Arabic
91.3%	7.0%	0.6%	0.1%	1.0%





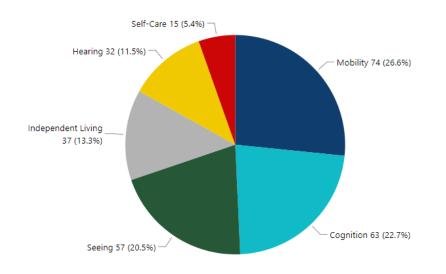
Who filled out the survey?





Who filled out the survey?

Count (%) of Respondents with Any Disability, alone or in combination



Note: Respondents could select that they have multiple functional disabilities. Of the 877 survey respondents, 169 reported that they have any disability. Each type of functional disability presented above was counted individually, for a total of 278 selections.

Race/Ethnicity*	HH Survey	'22 ACS
White or Caucasian	31%	51%
Hispanic or Latino	22%	17%
Black or African American	16%	21%
Asian	4%	6%
Middle Eastern/North African	2%	
Native Hawaiian or Other Pacific Islander	0.1%	0.02%
American Indian/Alaskan Native	0%	0.3%
Two or more races	3%	16%
Another Race	1%	5%
Prefer not to answer	4%	
No response	17%	

^{*}single Race/Ethnicity



What are the biggest concerns?

How would you describe your current living situation?

Home Conditions	# Responses	% Responses*
Has pests, like bugs, mice, or rats	278	35%
Smells like tobacco or marijuana smoke	172	21%
Signs of mold or moisture	170	21%
Needs major repairs	131	16%
Cluttered	94	12%
Crowded, not enough space for everyone	86	11%
Air conditioning and/or heating not working	67	8%
Broken plumbing and/or unsafe drinking water	60	7%

What does a healthy home mean to you?

Home Conditions	# Responses	% Responses*
Clean	203	30%
Safe and secure	151	22%
Support physical and emotional well-being (health, comfort)	143	21%
Ventilated and good air quality	140	21%
Free of pests	125	18%
Well maintained, timely repairs	106	16%
Free of environmental hazards (mold, harmful substances)	96	14%
Access to basic amenities, working utilities	88	13%

*out of 805 responses

*out of 678 responses



What are the biggest concerns?

22304	# Responses
Pests	42 (25%)
Smoke	29 (17%)
Mold	26 (15%)
Cluttered	22 (13%)
Repairs	16 (9%)

Out of 169 respondents

22305	# Responses
Pests	72 (53%)
Smoke	51 (38%)
Mold	48 (35%)
Repairs	45 (33%)
Crowded	28 (21%)

Out of 136 respondents

22311	# Responses
Pests	66 (60%)
Smoke	35 (32%)
Mold	27 (25%)
Repairs	20 (18%)
Water/Plumbing	19 (17%)

Out of 110 respondents



What does a healthy home mean to you?

"A safe place where there's no violations or threatening sounds (gunshots) or foul, gas or marijuana fumes in the air" – 22304

"Safe for anyone to live in and not [just] specific sections of society." – 22304

"A place where I don't have to worry about my immediate wellbeing." – 22301

"Safe place for my baby" – ZIP code unknown

"That I can age in place safely." – 22305



What does a healthy home mean to you?

"For my sons, to have no insects, rats, and cockroaches, animals. To have no fumes of marijuana." – 22311

"Free from pests--bugs and mice, quick repairs when requested, fair and affordable rent prices, remediated mold and lead so the environment is safe." – 22314

"Clean of toxins and toxic behavior" – 22304

"Plenty of love and everyone's needs are met" – 22305

"The home is in good condition. The air should be clean and there should be fresh foods." – 22301



Goal 3: Implementing Solutions

Coming soon!



Goal 4: Programs and Data

- ALX Breathes
 - ~17 homes enrolled; participation jumped after Telemundo spot
 - Addressing indoor air quality
- Developing metrics
 - Exploring sources like 311
 - Collaboration with metrics workgroup and support from Georgetown interns





Complex Challenges to Unpack

- How can property managers best enforce smoke-free policies?
- What would a harm reduction model for overcrowding look like?
- Which existing datasets can be mined to assess the state of healthy homes and whether we're having an impact?
- Which internal or external systems and processes can be modified to better address pest and mold issues?



Community Health Assessment - 2018

Quantitative: dozens of indicators, by disparity, progress, and benchmark

Figure E13. Neighborhood and Build Environment

		X	
Disparities	Progress	Benchmarks	12 Indicators
• Low-income (>30%	3 improved:	Met 2 HP2020	Food Environment Index
median income on rent)	 Air pollution 	benchmarks: public	Average daily particulate matter
 Younger adults (>30% 	 Residential segregation 	transit and walking to work	Long commute driving alone
income on rent)	measures		SNAP Certified stores
• Older adults (>30%		Worse than state, region,	Residential segregation non-white/white index
income on rent)	3 stayed the same or	and top performing	Residential segregation Black/white index
 22302, 22305, 22304, 	worsened:	counties on 6 indicators	Renters spending 30% or more on rent
22311, 22312, 22314	 Workers who walk 	(median rent, worry about	Mean travel time to work
(>30% income on rent)	 Long commute alone 	paying rent/mortgage, air	Workers commuting via public transit
	 Renters who spend 	pollution, residential	Workers who walk to work
Alexandria has more	>30% of income on rent	segregation)	Physical environment ranking
residential segregation			Recreation and fitness facilities
than high-ranking counties			
	6 not assessed	8 not assessed	
Disparities in category			
mostly 10-99% different			

Community Health Assessment - 2018

Qualitative: survey + photovoice + stories

1.	In your opinion, what are the greatest	2. In your opinion, what are the most important
	strengths of our community?	health issues for our community?
Plea	ase select up to <u>THREE</u> (3) boxes below:	Please select up to THREE (3) boxes below:
	Opportunities to be involved in the community	☐ Dental problems
	Diversity of the community (social, cultural,	☐ Teen pregnancy
	faith, economic)	☐ Maternal, infant and child health
	Access to healthy food (fresh fruits and	☐ Violence and abuse
	vegetables)	☐ Preventable injuries (car or bicycle crashes,
	Housing that is affordable	falls)
	Services that support basic needs (food,	☐ Aging-related health concerns
	clothing, temporary cash assistance)	☐ Tobacco use (cigarettes, vaping, e-cigarettes,
	Access to health care	snuff, chewing tobacco)
	Educational opportunities (schools, libraries,	□ Alcohol, drug, and/or opiate abuse
	vocational programs, universities)	☐ Mental health problems (depression, anxiety,
	A good place for children	stress, suicide)
	A good place for older adults	☐ Obesity
	Jobs and a healthy economy	 Other chronic health conditions (asthma,
	Transportation options	cancers, diabetes, heart disease, stroke)
	Mental health and substance abuse services	□ Illnesses spread by insects and/or animals
	Police, fire and rescue services	(Lyme disease, Zika, rabies)
	Safe place to live	☐ Sexually transmitted diseases
	Parks and recreation	□ HIV
	Walk-able, bike-able community	☐ Other illnesses that spread from person to
	Clean and healthy environment	person (flu, TB)
=	Arts and cultural events	☐ Vaccine preventable diseases (whooping
	Other (please specify):	cough, measles, tetanus)
		Food safety
		☐ Intellectual disabilities (autism, developmental
		disabilities)
		☐ Sensory disabilities (hearing, vision)
		Physical disabilities
		Differences in health outcomes for different
		groups of people
		Other (please specify):

Community Health Assessment - 2024

- Representation on CHA Steering Committee
- Guidance on indicators
- Guidance on survey language
- Connections with environmental/climate plans
- CHIP prioritization, strategies, and tactics

Other Climate/Health Opportunities

- State of the Air work
- Shared communications and messaging, including resident education
- Ensuring residential air quality is highlighted
- Blending weatherization with home issues
- Understanding third space air
- Other ways?